Uniblitz® LS6

6mm Uni-Stable Laser Shutter

Overview

The Uniblitz LS6 is a high-performance laser shutter, ideal for precision exposure control, laser switching, and other applications that benefit from the precise, repeatable characteristics of the LS shutter series. These include low level laser chopping, and pulse gating, selection, and modulation to 150Hz. Uni-stable shutter devices, like the LS6, require power to hold the blades in the open state (though the device can be custom-configured for "normally open" operation).

Key Features

- 6mm aperture
- Laser Energy Rating: 5 W/mm² (with "ZM" blades)
- Configured for the <u>VCM-D1</u>
 Shutter Driver
- RoHS Compliant
- Transfer time on opening:0.7 milliseconds
- Transfer time on closing:0.8 milliseconds

Specifications

Electrical Specifications	
Coil resistance	48 OHMS
Voltage to Open	+65 VDC
Hold Voltage (Nominal) ¹	+10 VDC
	Coil resistance Voltage to Open

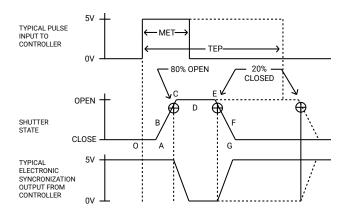
Mechanical Specifications	
Weight Housed	210.0 g
Operating Temp.	0 - 80 °C
Max. Opening Bounce	15%
Max. Closing Bounce	5%
Max. Freq. of Operation ²	20 Hz / 150 Hz
Number of Shutter Blades	2

¹ Voltage level required across actuator coil when being held in the open



² (Continuous/Burst) Continuous frequency rating specified at shutter's minimum exposure pulse. Burst frequency rating specified for four (4) seconds maximum with one (1) minute minimum between bursts.

Shutter Timing Data



¹ Under no circumstances should any type of lubricant be applied to the shutter blade area. Lubricating the shutter blades will likely slow the shutter down and may eventually render it inoperable.

LS6 (w	// VCM-D1 and "T" blades) ¹ Time (msec.)
O - A	Delay time on opening after current applied	1.0
A - C	Transfer time on opening	0.7
O - C	Total opening time	1.7
C - E	Min. dwell time with min. input pulse	0.8
B - F	Min. eqivalent exp. time	1.5
E - G	Transfer time on closing	0.8
A - G	Total window time	2.3
MET	Min. exposure time	2.0
TEP	Typical exposure pulse	>2.5

Product Options

LS6 **23456-7-8**

1 Shutter Series:	2 Driver Compatibility:		3 Housing:		4 Blades: ²
LS6	S: Use with VCM-D1, VMN E: Use with V880, VED24,		1: Un-Housed 2: #2 Housing		T: Low Energy (Teflon®) ZM: High Energy (AlMgF2) ³ Z: High Energy (AlSiO) ³
5 Electronic Sync:	6 Connector:	7 Encapsular	ted Coil:	8 Moun	t: ⁴
0: Omitted 1: Included	L: 18" Flying Leads Leave blank for 7-pin Wire Pro connector	EC: Included Leave blank if not required			s Axiovert 105: C-Mount (Male) npus BX/IX 106: C-Mount (Female) n Leave blank if not required

² Other blade coating options may be available by special order.

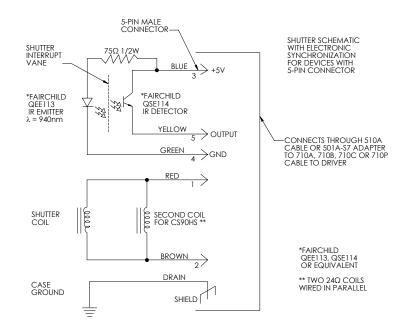
Ex: LS6S2ZM0-EC-21

³ Input side only; Teflon® coating is on opposite side to protect shutter blade surface. Light source must be input to the reflective side only.

⁴ Mounts are only compatible if #2 housing is optioned as well.

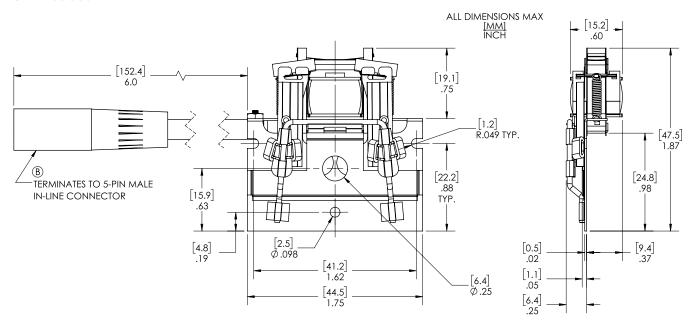
Electronic Sync.

The electronic synchronization system provides a feedback signal (through the driver utilized) after the shutter transfers to the open state. The system incorporates an infrared emitting diode, an infrared sensitive detecting transistor, and an interrupting vane. The vane is attached to the shutter so as to block the light path between the emitter and detector in the closed position. When the shutter transfers to the 80% open position, the vane is removed from the infrared light path, allowing the emitter to switch the detector to the active state. For the LS6, this system uses a similar activation flag attached to the mechanism, which triggers a reflective emitter/ detector device. No connection to the designated synchronization pins when no electronic sync. is selected.

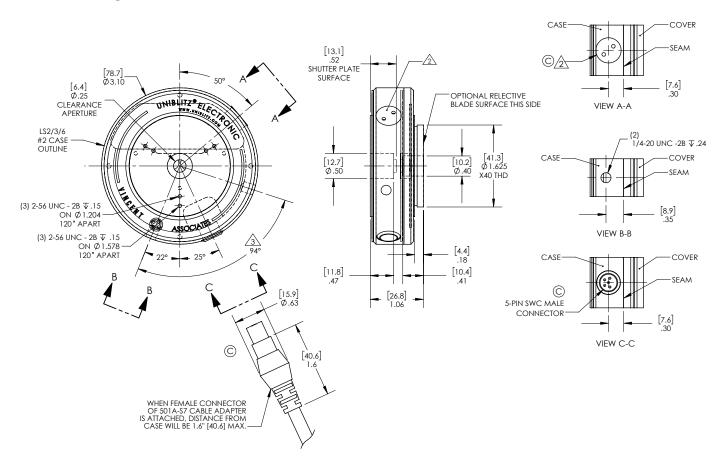


Uniblitz® LS6 Technical Drawings

Un-Housed

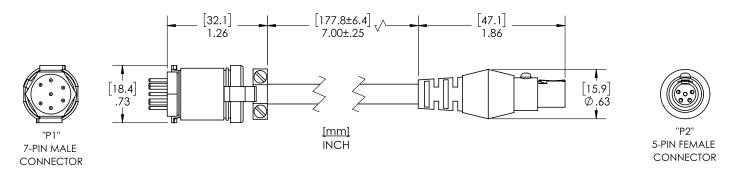


Connector Layout



Uniblitz® LS6 Technical Drawings

501A-S7 Adapter Cable¹ (Not included)



¹ 501A-S7 Shutter Adapter Cable is required for use with VMM-D3, VMM-D4, D880C and any VCM-D1 purchased prior to November 2022.