Uniblitz® CS35

35mm Uni-Stable Optical Shutter

Overview

The Uniblitz CS35 has been designed to provide accurate, repeatable exposures for a wide variety of applications including microscopy, video imaging, and more. The slim form-factor provides a 35mm aperture that can be inserted into a 3.33 inch diameter housing. The CS35 is available in a housed or an unhoused configuration for OEM applications (or simply where spatial limitations are a consideration).

Uni-stable shutter devices, like the CS35, require power to hold the blades in the open state.

Key Features

- 35mm aperture
- Configured for the <u>VCM-D1</u>
 <u>Shutter Driver</u>
- RoHS Compliant
- Transfer time on opening:
 10.5 milliseconds
- Transfer time on closing:15.5 milliseconds

Specifications

Electrical Specifications	
Coil resistance	12 OHMS
Voltage to Open	+70 VDC ¹
Hold Voltage (Nominal) ²	+7 VDC / +5 VDC ³

Mechanical Specifications	
Weight Unhoused	50.0 g
Weight Housed	190.0 g
Operating Temp.	0 - 80 °C
Max. Opening Bounce	15%
Max. Closing Bounce	5%
Max. Freq. of Operation ⁴	2.5 Hz / 15 Hz
Number of Shutter Blades	5

¹VCM-D1 High Energy Mode provides this voltage level (Capacitor value increases to 550μf).

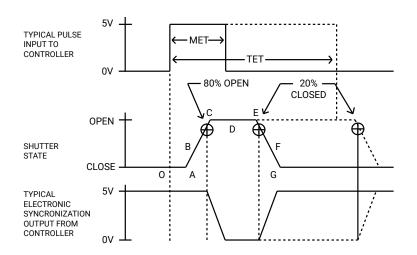


² Voltage level required across actuator coil when being held in the open position.

³ Dual hold voltage system required and included in VCM-D1 when High Energy Mode selected.

⁴ (Continuous/Burst) Continuous frequency rating specified at shutter's minimum exposure pulse. Burst frequency rating specified for four (4) seconds maximum with one (1) minute minimum between bursts.

Shutter Timing Data



MET¹ and TET² for CS35

- Minimum Exposure Time (MET): 20.0 msec. ³
- Typical Exposure Time (TET): 40.0 msec. ³

CS35 ⁴ (w/ VCM-D1 and "T" blades) ⁵		Min. Exp. Time (20.0 msec.)		Typ. Exp. Time (40.0 msec.)	
Graph	Description	Mean	Max	Mean	Max
O - A	Delay time on opening after current is applied	5.5	6.5	5.5	6.5
A - C	Transfer time on opening	10.5	11.0	10.5	11.0
O - C	Total opening time	16.0	17.5	16.0	17.5
B - F	Minimum equivalent exposure time	24.5	27.0	48.8	53.5
C - E	Minimum dwell time (based on exposure pulse)	11.5	13.0	32.5	34.5
D - E	Delay time on closing after current is removed	7.5	10.5	8.5	12.0
E - G	Transfer time on closing	15.5	17.0	22.0	27.0
A - G	Total window time	37.5	41.0	65.0	72.5

¹ The minimum exposure pulse required to achieve a full opening and closing.

² The exposure pulse required to ensure that the A - G time will change linearly with the exposure pulse (E.g. 1.0 msec changes in exposure pulse beyond 40.0 msec will provide 1.0 msec changes in A-G time).

³ Due to non-linearity caused by damp and blade adjustment, exposure pulse selection between 20.0 msec and 40.0 msec may have some indeterminate typical and max values.

⁴ Individual timing segments may vary.

⁵ Under no circumstances should any type of lubricant be applied to the shutter blade area. Lubricating the shutter blades will likely slow the shutter down and may eventually render it inoperable.

Product Options

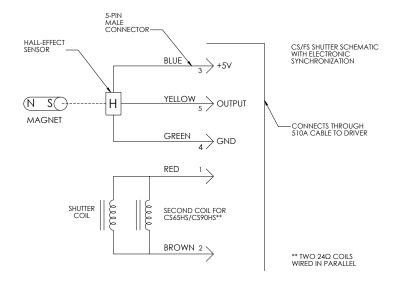
CS35 **23456** - **7** - **8**



² Other blade coating options may be available by special order.

Electronic Sync.

The synchronization system for CS35 shutter devices incorporates a small magnet mounted to the driving mechanism and a Hall Effect sensor. When the device achieves approximately 80% of full open, the magnet causes the Hall effect sensor to change state, producing a signal to indicate that the shutter has switched to the active state. Shown is the CS35 series shutter schematic which incorporates this electronic synchronization system. There is no connection to the designated synchronization pins when an electronic sync. is omitted.



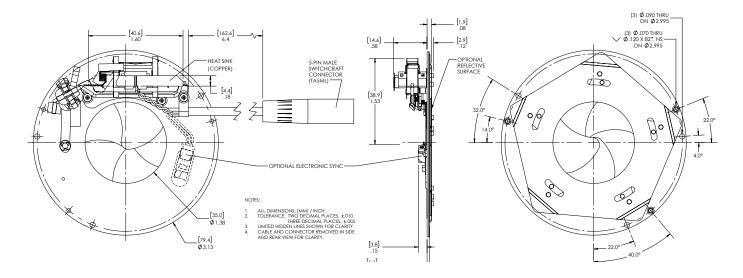
Ex: CS35S3T0-EC-21

³ Input side only; Teflon® coating is on opposite side to protect shutter blade surface. Light source must be input to the reflective side only.

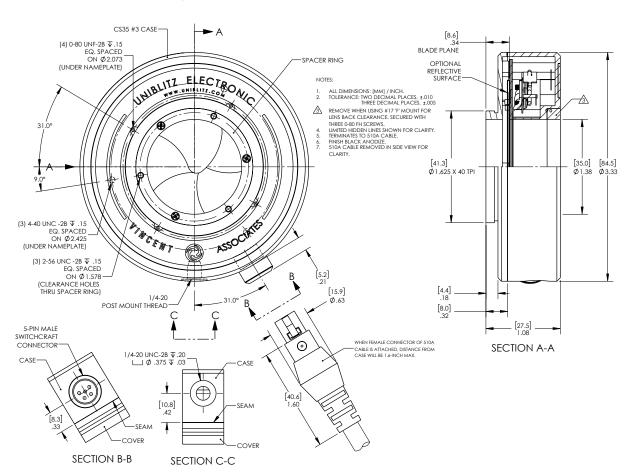
⁴ Mounts are only compatible if #3 housing is optioned as well.

Uniblitz® CS35 Technical Drawings

Un-Housed

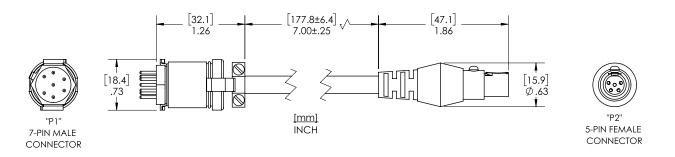


Housed / Connector Layout



Uniblitz® CS35 Technical Drawings

501A-S7 Adapter Cable¹ (Not included)



¹501A-S7 Shutter Adapter Cable is required for use with VMM-D3, VMM-D4, D880C and any VCM-D1 purchased prior to November 2022.